Solano Mobility Programs Serving Solano County

Solano Mobility Programs Annual Report FY 2023-24 Employer/Commuter Programs Solano County Intercity Transit Consortium 9/24/2024



Lorene V. Garrett
Senior Program Coordinator
Employer Commuter Program



Solano Mobility Programs

Mobility Programs and Services for all Solano County Older Adults, People with Disabilities, Veterans, Low-Income Residents, Transit-Dependent Individuals, and Commuters. Employer Commuter Program provides incentives and subsidies to encourage Solano County residents and employees to use alternative modes of transportation for affordability and to reduce greenhouse gas emissions.

Designated as a Consolidated Transportation Services

Agency since 2013









Solano Mobility Call Center 800-535-6883 www.Solanomobility.org

Solano Mobility Programs



Countywide Commuter Programs

- 1. 2-for-1 (Solano Express)
- 2. Amtrak + Lyft
- 3. Bucks for Bikes
- 4. Commute Rewards
- 5. Equitable Access to Justice

Local Programs

- 1. Benicia Lyft
- 2. Suisun City Lyft

Yearly Event

Bay Area Bike to Wherever Days Solano County Coordination (Bike Month - May)

- 6. First/Last Mile
- 7. Guaranteed Ride (Solano Express)
- 8. Guaranteed Ride Home
- 9. Solano Mobility Express Vanpool
- **10. Traditional Vanpool**

Call Center

- One stop for Mobility Programs
- Info/Sign up
- Transportation options and trip planning

Programs for Older Adults, People with Disabilities and Veterans

- 1. ADA In Person Eligibility
- 2. GoGo Medical Trip Concierge
- 3. Intercity/Local Taxi
- 4. Senior Safe Driving Info
- 5. Travel Training
- 6. Veterans Mobility

Events and Committees

- 1. Community Based Transportation Plans
- 2. Paratransit Coordinating Council
- **3. Consolidated Transportation Services Agency Advisory Committee**



Countywide Commuter Programs

Commuter Program	Incentive/Subsidy
2-for-1 Solano Express Incentive	\$125 Clipper Card for monthly Solano Express Pass Purchase
Bucks for Bikes	60% Reimbursement (max \$300) for new Commuter Bike + Helmet
Amtrak + Lyft	Ten-Ride Passes (\$20)/Lyft Connections (max \$25)
Commute Challenge	Gift Card Rewards for Logging Alternative Commutes (\$10, \$25, \$50)
Equitable Access to Justice	100% subsidized rides to/from Solano County Court appointments for Jurors & Collaborative Court Participants
First/Last Mile	Solano County Transit Hub Connections (60% off Lyft up to \$20 or low-income subsidy 80% off Lyft up to \$20)
Guaranteed Ride Home	Ride Reimbursement for Qualified Emergency up to \$100/100 miles
Solano Express Guaranteed Ride	Uber Voucher for Solano Express riders to use when bus cancels/is early/late
H Solano Mobility Express Vanpool Pilot	Professionally driven vans traveling between Dixon, Vacaville & Sacramento during commute hours
Vanpool (Traditional)	STA Subsidy (\$200/month); MTC Subsidy (\$500/month)





Bucks For Bikes: Solano Mobility offers up to \$300 towards the purchase of a new bike! Call for more details.











AVOID TRAFFIC STRAIN
TAKE THE TRAIN

Commuter Program Participation

FISCAL YEAR COMPARISON						
PROGRAM	FY 18-19	FY 19-20	FY 20-21	FY 21-22	FY 22-23	FY 23-24
Capitol Corridor + Lyft Participants	19	43	5	9	25	39
Bucks for Bikes (B4B) Redemptions	10	9	6	12	12	11
Commute Solano Active Participants		51	270	421	733	639
First/Last Mile (FLM) Total Registrants	81	195	296	653	1,296	1,675
Guaranteed Ride Home (GRH) Redemptions	10	1	1	5	20	7
Solano Express Guaranteed Ride (GR) Total Registrants					276	526
Solano Express 2-for-1 Redemptions				67	65	62
Vanpools Subsidized (Traditional)	3	1	1	12	23	9

Call for more details.



6

Commuter Program Participation



Commuter Program Participation By City FY 2023-24 Comparison

Participation by City - FY 2023 - 24



Legend

B4B: Bucks for Bikes

CC+L: Capitol Corridor + Lyft

FLM: First/Last Mile

GRH: Guaranteed Ride Home

GR: Guaranteed Ride

	2 for 1	B4B	CC+L	FLM	GRH	GR	Vanpool
Benicia	8	1	0	45	2	19	1
Dixon	0	0	0	2	0	1	0
Fairfield	14	5	40	64	0	96	4
Rio Vista	1	0	0	0	0	1	1
Suisun City	3	0	8	13	0	25	0
Vacaville	4	3	23	28	1	34	2
Vallejo	31	2	0	227	2	64	1
Other	1	0	2	0	2	10	0
Total:	62	11	73	379	7	250	9*

*65 vanpools travel to/from Solano County; 9 subsidized by STA for 2 years

Capitol Corridor + Lyft

CAPITOL CORRIDOR PASSES PURCHASED

(FY 23-24: 73 Passes Purchased)














Solano Mobility Call Center 800-535-6883 www.Solanomobility.org

Equitable Access to Justice Pilot Program

- Provides 100% subsidized rides
- Launched 7/1/2023
 - For Jurors
 - ► To/From Fairfield and Vallejo Courthouses
 - For Collaborative Court Participants
 - ► To/From: AK Bean, Health & Human Services, La Clinica, Mare Island VA, Parole Office, Southern Solano Alcohol Council, Superior Courts and Probation
- > 277 rides for \$4,441.47 provided during the fourth quarter
- 602 rides provided for \$10,036 during FY 23-24
- Courts asked to present to: Judicial Council of California Pretrial Services team, San Diego County Public Safety Group, Advancing Pretrial Policy and Research
 - Pilot Program extended to June 30, 2025

"As anticipated, we have ZERO jurors to date this fiscal year who have been unable to report to court for jury service due to transportation barriers. I consider this a major success for transportation in Solano and for justice in Solano County."

Wendy Getty, Presiding Judge (2023) Solano County Superior Court



Funding Source:

- Solano County provides 80% (County TDA)
- Solano Superior Court provides 20%













Most to/from Ferry \$20 max covered by STA

First/Last Mile Program

Provides FLM Connection to 12 Solano County Transit Hubs

Origin – Destination Summary By City for June 2024

June 2024

June 2024 (LID)

<u>Origin Summary</u>				
	# of	Usage		
	Rides	(%)		
Benicia	131	4%		
Dixon	15	0%		
Fairfield	327	9%		
Rio Vista	0	0%		
Suisun	75	2%		
Vacaville	298	8%		
Vallejo	2502	71%		
Outside				
County	197	6%		
Total # of		·		
Rides	3545	100%		

Destination Summary				
_	# of	Usage		
	Rides	(%)		
Benicia	136	4%		
Dixon	4	0%		
Fairfield	336	9%		
Rio Vista	0	0%		
Suisun	84	2%		
Vacaville	291	8%		
Vallejo	2478	70%		
Outside				
County	216	6%		
Total # of				
Rides	3545	100%		

Origin Summary				
	# of	Usage		
	Rides	(%)		
Benicia	30	5%		
Dixon	0	0%		
Fairfield	103	19%		
Rio Vista	0	0%		
Suisun	79	14%		
Vacaville	42	8%		
Vallejo	271	50%		
Outside				
County	22	4%		
Total # of				
Rides	547	100%		

<u>Destination summary</u>				
# of	Usage			
Rides	(%)			
32	5.85%			
0	0%			
115	21%			
0	0%			
80	15%			
35	6%			
257	47%			
28	5%			
547	100%			
	# of Rides 32 0 115 0 80 35 257			

Destination Summary





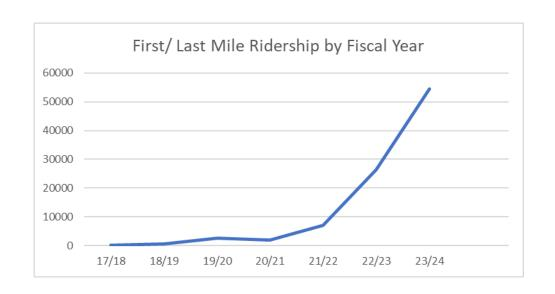




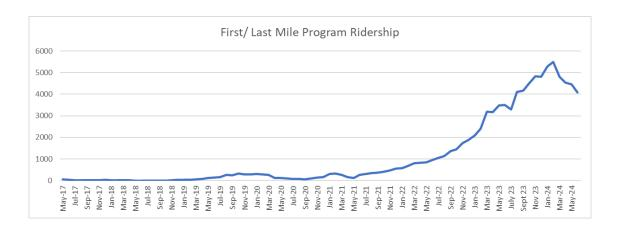
First/Last Mile Program

► FIRST/LAST MILE RIDERSHIP

RIDERSHIP BY FISCAL YEAR



RIDERSHIP BY MONTH





Solano Express Guaranteed Ride Program



Solano Express Guaranteed Ride (Based on Invoice)

2022						
Month	# Rides	Cost	# Riders			
N/A						
N/A						
N/A						
N/A						
N/A						
N/A						
N/A						
N/A						
September	28	\$1,039.67	15			
October	136	\$5,101.41	49			
November	203	\$9,376.43	66			
December	270	\$11,214.70	77			
TOTAL	637	\$26,732.21				

2023						
Month	# Rides	Cost	# Riders			
January	333	\$12,547.41	103			
February	339	\$12,880.77	100			
March	319	\$12,503.24	97			
April	236	\$8,851.88	87			
May	220	\$8,538.91	75			
June	281	\$11,224.55	95			
July	332	\$12,917.23	119			
August	315	\$12,524.57	117			
September	406	\$16,615.17	132			
October	392	\$16,391.97	146			
November	386	\$15,211.45	130			
December	512	\$21,842.83	162			
TOTAL	4,071	\$162,049.98				

2024						
Month	# Rides	Cost	# Riders			
January	494	\$18,923.65	158			
February	513	\$21,384.16	155			
March	644	\$27,914.64	189			
April	565	\$25,860.39	181			
May	549	\$24,630.42	183			
June	549	\$25,089.28	181			
July						
August						
September						
October						
November						
December						
TOTAL	3,314	\$143,801.54				

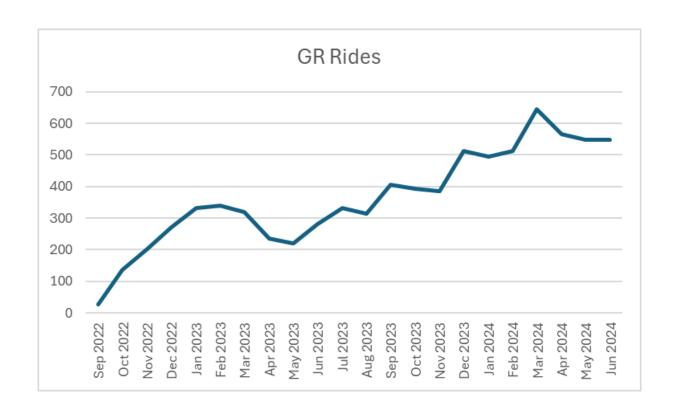


TO DATE # RIDES: 8,022 COST: \$332,583.73



Solano Express Guaranteed Ride Program









Solano Mobility Express Vanpool Pilot Program

Solano Mobility

"My morning driver is Raphael, and I must say that I'm grateful to have him as my driver. I feel safe, he's nice, he's polite. He's an excellent driver and follows the rules of the highway, does the speed limit and makes sure I get to my location safely and calmly.."

- Launched 8/7/23 with service to Sacramento
- ► Two 9-passenger vans, two 14-passenger van (\$121/revenue hour)
 - Morning/Afternoon commutes, Professional Drivers
- Travel between Vacaville, Dixon, and Sacramento
 - \$50/month Introductory Rate; Free transfer for Solano Express monthly pass holders
 - > 3,946 rides as of 06/28/2024 am; zero missed routes in FY 23-24
 - ▶ 4.96/5 average, 399 rider ratings
- Program extended to June 30, 2025; YSAQMD Grant Received





Solano Mobility Employer Commuter Program Performance Evaluation

- Provided by STA staff in Staff Report Attachments
 - Attachment A: STA Countywide Commuter Programs, Employer Program, and Local Programs Summary
 - Attachment B: B. Commuter Program Participation Fiscal Year Comparison
 - Attachment C:STA Connected Mobility Implementation Plan Guidelines, Performance Measures, & Benchmarks Goals and Objectives



STA staff continues to evaluate and update programs each FY



Questions





Thank You!





Julie Davidson
Customer Service Representative (PT)



Lorene Garrett Senior Program Coordinator



April Wells
Program Coordinator I